
John Deere 1770NT, 1770NT CCS 24-Row Planter (SN. & & & T40100) Service Repair Technical Manual (TM2128)



 Type: Service Manual

 Language: English

 Pages: 632

 Format: PDF

 Features: Bookmarked, searchable, printable

 Compatibility: Windows/Mac/Tablet/Mobile

 This service manual contains important information for the maintenance, troubleshooting and servicing of

 the John Deere 1770NT, 1770NT CCS 24-Row Planter (SN. Important (SN. Important CS)

In this manual you will find detailed specifications, illustrations, schematics, diagrams and step-by-step procedures to properly service and diagnose the machine to the manufacturer's standards.

Contents:

- General Information
- Specifications
- Serial Number Location
- Engine Specifications
- Engine Diagnostics
- Engine Tests and Adjustments
- Engine Repair
- Power Train
- Transmission
- Axles
- Differential
- PTO
- Hydraulic System
- Electrical System
- Electrical Tests and Diagnostics
- Wiring Diagram / Schematic
- Ignition and Charging
- Steering
- Brakes
- Wheels
- Operator's Platform
- Body Panels
- Disassembly and Assembly
- Diagnostics, Tests and Adjustments
- Troubleshooting
- and much more...

Please note this manual is in **downloadable PDF format only.** If you have any questions about this product or would like to request sample pages, please contact us and reference the product name or SKU.

Section 03 - TRANSMISSION

LEGEND: 1


Auxiliary Drive Coupling



Auxiliary Drive Coupling

Install auxiliary drive coupling (1).

[13] -




LEGEND:	
1	Hole in Cover
2	Charge Pump Cover
3	Alignment Pin

Charge Pump Cover, Hole & Alignment Pin

Install bushing in charge pump cover.

[14] - Install charge pump cover (2) making sure hole (1) in cover aligns correctly with alignment pin (3).



Retaining Plate Cap Screw (6 used) Cap Screw and Washers O-Ring

Retaining Plate



Thank you very much for your reading. Please click here to get more information.