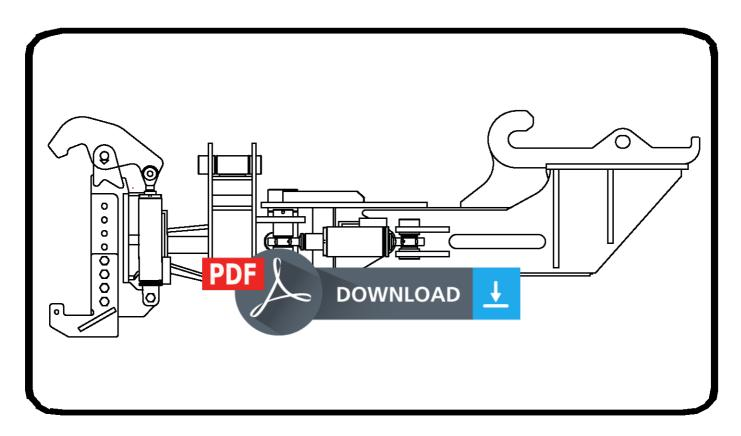




## Operation & Maintenance Manual Centring Handler For Rotary Telescopic Handlers

Centring Handler (BUD7001) (BUD7025)





File has expired.

Use updated files from Bobcat Publications.

## **OPERATOR SAFETY WARNINGS**

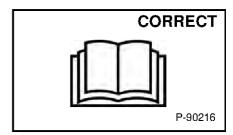


Operator must have instructions before operating Untrained operate the machine. operators can injury or death.

W-2001-0502



Safety Alert Symbol: This symbol with a warning statement, means: "Warning, be alert! Your safety is involved!" Carefully read the message



Never operate without instructions. machine signs



File has expired.



flam

Use updated files from Bobcat Publications.



15437

ble.

)NG

<del>\5</del>435

atform.

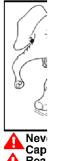
**NG** 



15430

ved by model

nation



The Bol on the s

- SAFETY SIGNS (DECALS): Replace if damaged. SAFETY TREADS: Replace if damaged. GRAB HANDLES: Replace if damaged.

- BOOM STOP (if equipped): Replace if damaged. PARKING BRAKE: Check for function.
- WINDOWS AND MIRRORS: Clean and check for broken glass or mirrors. Replace if damaged.

OSW74-EN-0113

File has expired.

Use updated files from Bobcat Publications.

## **CONTENTS**

FOREWORD	5
SAFETY & TRAINING RESOURCES	13
OPERATING INSTRUCTIONS	25
PREVENTIVE MAINTENANCE	65
SPEC	3
WARI	9
ALPH	3
REFE	
Write t referrir  Attach Numbi	
Use updated files from Bob Publications.	cat -
YOUR	
ADDR	-
PHON	_

Bobcal P.O. B Gwinne UNITE



Thank you very much for your reading.

Please click here to get more information.