

Compact Excavator



Form No. 50940107 Revision A Aug. 2012



SUZUKI

GSX400F

SERVICE MANUAL

99500-34032-01E

(華)

GROUP INDEX

GENERAL INFORMATION	1
PERIODIC MAINTENANCE AND TUNE-UP PROCEDURES	2
SERVICING ENGINE	3
FUEL AND LUBRICATION SYSTEM	4
ELECTRICAL SYSTEM	5
CHASSIS	6
SERVICING INFORMATION	7
GSX400FZ ('82-model)	8
GSX400FD ('83-model)	9

IDLING ADJUSTMENT

NOTE:

Make this adjustment when the engine is hot.

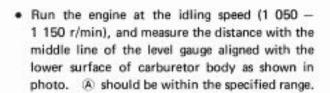
 Start up the engine and set its speed at anywhere between 1 050 and 1 150 r/min by turning throttle stop screw ①.

Engine idle speed 1	100 ± 50 r/min
---------------------	----------------



- · Place machine on center stand.
- Remove carburetor drain plug and install the fuel level gauge ②.

09913-14511	Fuel gauge body
09913-14550	Attachment



	CALL STATE OF THE
Distance (A)	4.0 ± 1.0 mm


Distance A 4.0 ± 1.0 mm





NOTE:


When refitting the screw, be sure to use the "O" ring (3).

 If fuel level readjustment is necessary, see page 4-11 for adjusting float height.









1982-1983 Suzuki GSX400F Motocycle Service Repair Workshop Manual

Instant download 1982-1983 Suzuki GSX400F Motocycle Service Repair Workshop Manual.�� This manual content all service, repair, maintenance, troubleshooting procedures for Suzuki Motorcycle Machine.

All major topics are covered step-by-step instruction, diagrams, illustration, wiring schematic, and specifications to repair and troubleshoot. With this factory service repair manual on hand can easily help you with any repairs that you may need for your Suzuki Motorcycle Machine.

Machine model:

GSX400F

Manual Covers:

- *General Information
- *Periodic Maintenance And Tun-Up Procedures
- *Engine
- *Fuel And Lubrication System
- *Elctrical System
- *Chassis
- *Servcing Information
- *GSX400FZ(���82-Model)
- *GSX400FD(��\$3-Model)

AND MORE �� SPECIFICATION:

Pages:292 Format: PDF

Language: English

Compatible: Win/MacAll pages are printable, so run off what you need & take it with you into the garage or workshop.

Save money \$\$ by doing your own repairs! It make it easy for any skill level with these very easy to follow, step-by-step instructions!

Instant download means no shipping cost or waiting for a CD to arrive in the mail���you will receive this manual today via instant download on completion of payment via our secure payment processor. We accept all major credit/debit cards/paypal.

Instant download! Thank you for visiting!



Thank you very much for your reading.

Please click here to get more information.